



Copyright 2020 Fitness31 Ltd ALL RIGHTS RESERVED

This book is intellectual brand property of Fitness 31 Ltd. Company. This book or parts thereof may not be reproduced in any form. All creative work, names, recipes and other creative content is under protection.

This eBook is only for single personal use No part of this eBook, in part or in full, may be reproduced, copied to share, sold, printed for outside gain, or transmitted by any means without the express written consent of the owner.

Those who want a copy of this work should respect the company and purchase it for their own use.

The only exclusion is where parts of this book are used to advertise on social media - a mention and link to the owner's website must be included or action will be taken.

DISCLAIMER

The information presented is in no way intended as medical service or substitute for professional medical advice. Any information provided by Fitness 31 Ltd is not to be followed without your GP's consent.

If you go ahead without consent, you are accepting full responsibility for your actions.

By purchasing a plan or following information and advice provided by Fitness 31 Ltd, you recognise that there are risks of injury or illness due to your use of all information provided, you assume such risks and waive and release any claim which you may have against TD Fitness as a result of any future injury or illness as a result of, the use or misuse of any program. You claim responsibility for adverse effects resulting for the use of the recipes and/or information found within this program.

Contact the owner at www.taragrimesfitness.com

— LEAVE LOCKDOWN LEAN —

- 1. TROPICAL SMOOTHIE BOWL
- 2. RASPBERRY AND FLAXSEEDS SMOOTHIE BOWL
- 3. RASPBERRY SMOOTHIE BOWL
- 4. OVERNIGHT VANILLA YOGURT OATS
- 5. VEGAN PEAR AND CINNAMON OATMEAL
- 6. SPICED PUMPKIN OATMEAL
- 7. APPLE AND CINNAMON OATMEAL
- 8. FIERY PROTEIN OVERNIGHT OATS
- 9. COTTAGE CHEESE FRUIT BOWL
- 10. BREAKFAST SALAD BOWL
- 11. COCONUT PANCAKES
- 12. EGG FREE BUCKWHEAT PANCAKES
- 13. COTTAGE CHEESE PROTEIN PANCAKES
- 14. ALMOND BANANA PANCAKES
- 15. BACON AND BROCCOLI PANCAKES
- 16. SWEETCORN FRITTERS
- 17. MAS HUNI (MALDIVIAN BREAKFAST)
- 18. GOATS CHEESE AND AVOCADO ON TOAST
- 19. AVOCADO, TAPENADE AND EGG TOAST
- 20. AVO ON TOAST
- 21. BREAKFAST BRUSCHETA
- 22. SAVOURY FRENCH TOAST
- 23. AVOCADO AND BASIL TOMATOES ON TOAST
- 24. COTTAGE CHEESE, AVOCADO AND SUNDRIED
- TOMATOES ON TOAST
- 25. TUMERIC SCRAMBLED TOFU
- 26. BLT BREAKFAST BOWL
- 27. EGG WHITE OMELET WITH SMOKED TROUT
- 28. PARSLEY CREPES WITH SMOKED SALMON
- 29. OMELET WITH COTTAGE CHEESE AND BASIL
- 30. OMELET WRAPS
- 31. LEEK AND MUSHROOM OMELETE
- 32. GOATS CHEESE, SPINACH AND PESTO FRITTATA
- 33. DIL AND SMOKED SALMON OMELET
- 34. TUMERIC POACHED EGG
- 35. SPINACH, MUSHROOM AND BACON QUICHE
- 36. SPINACH SHAKSHUKA
- 37. SPINACH AND FETA FRITTERS
- 38. BACON, MUSHROOM AND SPINACH CASSEROLE
- 39. EGG, BROCCOLI AND HAM MUFFINS
- 40. ASIAN SCRAMBLED EGGS
- 41. ASIAN STYLE SCRAMBLED EGGS
- **42. HUEVOS RANCHEROS**
- 43. BREAKFAST FAJITA
- 44. BOUNTY OATS WITH DARK CHOCOLATE
- 45. EGG FREE BUCKWHEAT PANCAKES









TROPICAL BREAKFAST SMOOTHIE BOWL

NUTRITION PER SERVING: 345 kcal, 8g Fats, 69g Carbs, 5g Protein

WHAT YOU NEED

2 bananas, frozen slices
4.4 oz. (125g) mango, frozen cubes
2/3 cup (160ml) coconut water
1/3 cup (80ml) coconut milk
handful blueberries, topping
1 kiwi, peeled and sliced, topping
2 tbsp. coconut chips, topping
2 tbsp. granola, topping

SERVES
2 people
PREPARATION
10 minutes
COOK
0 minutes

WHAT YOU NEED TO DO

Place the bananas, mango, coconut water and coconut milk in a blender or food processor and blend until smooth.

Divide the smoothie over 2 bowls and top with the kiwi, blueberries, coconut chips and granola. Serve imminently





RASPBERRY AND FLAXSEEDS SMOOTHIE BOWL

NUTRITION PER SERVING: 240 kcal, 13g Fats, 28g Carbs, 8g Protein

WHAT YOU NEED

3 tbsp. flaxseeds

1/2 cup (100ml) water

1 cup raspberries, frozen

3 heaped tbsp. (50ml) beetroot juice

2 tbsp. natural yogurt (or plant based)

1 tsp. raw cacao nibs

SERVES
2 people
PREPARATION
10 minutes
COOK
0 minutes

WHAT YOU NEED TO DO

Boil the water in the kettle.

Place the flaxseeds in a small pot and add in the water, cook for around 5 mins, until the water turns sticky.

Then take off the heat and allow to cool slightly.

Place the raspberries and beetroot juice in a blender and blend until smooth. Next add in the flaxseeds and blend again.

Transfer the smoothie into a bowl and top with the yogurt and cocoa nibs. Serve straight away.





RASPBERRY SMOOTHIE BOWL

NUTRITION PER SERVING: 186 kcal, 5g Fats, 34g Carbs, 4g Protein

WHAT YOU NEED

1 medium ripe banana 1 cup frozen raspberries (230g) ½ cup plant milk (150ml) 2 tbsp. chia seeds toppings of choice SERVES
2 people
PREPARATION
10 minutes
COOK
0 minutes

WHAT YOU NEED TO DO

Slice the banana and place it in a high speed blender or food processor, along with the frozen raspberries, milk and chia seeds. Blend until smooth.

Serve immediately in a bowl with your favourite toppings.





OVERNIGHT VANILLA YOGURT OATS

NUTRITION PER SERVING: 249 kcal, 5g Fats, 41g Carbs, 9g Protein

WHAT YOU NEED

1 ½ cup (350ml) vanilla yoghurt, soy or normal 5 tbsp. (30g) rolled oats 1 tbsp. honey 2-4 strawberries, sliced 1 kiwi, sliced SERVES
2 people
PREPARATION
5 minutes
COOK
0 minutes

WHAT YOU NEED TO DO

In the evening mix the yoghurt and rolled oats, then refrigerate overnight in a jar.

In the morning add the honey and mix well. Transfer into serving bowls and serve topped with fresh strawberries and kiwi.





VEGAN PEAR AND CINNAMON OATMEAL

NUTRITION PER SERVING: 287 kcal, 4g Fats, 57g Carbs, 8g Protein

WHAT YOU NEED

1 cup (80g) oatmeal

2 cups (470ml) water

1/8 tsp. salt

1 large pear, peeled, cored and roughly chopped

1 cup (235ml) almond milk, unsweetened

2 tbsp. maple syrup

1 tsp. cinnamon

SERVES
2 people
PREPARATION
15 minutes
COOK
15 minutes

WHAT YOU NEED TO DO

Place the oats, water and salt in a saucepan and bring to a boil. Add in the chopped pears and half the almond milk, then stir well.

When the oatmeal returns to a boil, lower the heat, cover with a lid, and let it simmer, stirring frequently, for about 15 minutes. Add milk to the rest of the milk as required.

Once the oatmeal is smooth and creamy, turn off the heat. Then stir in the maple syrup and cinnamon.

Divide between two bowls and sprinkle with some more cinnamon and walnuts (optional), Serve straight away.



SPICED PUMPKIN OATMEAL

NUTRITION PER SERVING: 258 kcal, 5g Fats, 45g Carbs, 8g Protein

WHAT YOU NEED

1 cup (100g) rolled oats

3 cups (700ml) water

1 cup (225g) pumpkin puree

1 tsp. ground cinnamon

1/4 tsp. ground nutmeg

1/4 tsp. ground cloves

1 tsp. vanilla extract

1 apple peeled and grated finely

2 tbsp. honey

2 tbsp. pumpkin seeds

SERVES
4 people
PREPARATION
5 minutes
COOK
20 minutes


WHAT YOU NEED TO DO

In a medium pot, combine the oats, water, pumpkin puree, ground cinnamon, nutmeg, cloves, vanilla extract and grated apple.

Cover and bring to a boil, then reduce heat, and simmer for around 20 mins, stirring frequently, until cooked through.

Stir in the honey, allow to cool, and portion out into 4 bowls or containers. Top with pumpkin seeds.

This is perfect for a meal prep breakfast and can be reheated in the microwave with a splash of milk, or water.





APPLE AND CINNAMON OATMEAL

NUTRITION PER SERVING: 249 kcal, 9g Fats, 41g Carbs, 4g Protein

WHAT YOU NEED

1 cup (100g) rolled oats

1 cup (200g) unsweetened applesauce

3 cups water (700ml)

1 apple cut into cubes

1 tsp. ground cinnamon

1/2 tsp. ground cardamom

2 tsp. vanilla extract

2 tbsp. honey

1/3 cup (35g) pecans

SERVES
4 people
PREPARATION
5 minutes
COOK
15 minutes

WHAT YOU NEED TO DO

Combine all ingredients (apart from pecans) in a pot and mix well.

Bring to a boil, reduce heat and simmer, covered, occasionally stirring for 10-15 mins. Add additional cooking liquid if required.

Serve topped with pecans and additional honey if desired.

Reheating: Add additional liquid and heat in the microwave or pot until hot.



FIERY PROTEIN OVERNIGHT OATS

NUTRITION PER SERVING: 355 kcal, 9g Fats, 32g Carbs, 34g Protein

WHAT YOU NEED

1/2 cup (45g) gluten-free oats 1 scoop vanilla whey 1/2 tbsp. natural cocoa powder, unsweetened 1 tsp. chia seeds 1/2 tsp. ginger, grated 1 cup (250ml) unsweetened almond milk SERVES
1 people
PREPARATION
5 minutes
COOK
overnight

WHAT YOU NEED TO DO

Place all the ingredients in a jar/container and mix well.

Leave to soak in the fridge for at least 8 hours, or overnight.

To serve, sprinkle with dark chocolate or top with berries.



COTTAGE CHEESE FRUIT BOWL

NUTRITION PER SERVING: 310 kcal, 10g Fats, 33g Carbs, 26g Protein

WHAT YOU NEED

1 cup (170g) mango, cut into cubes 1 cup (148g) blueberries juice of half a lime 2 cups (400g) cottage cheese, full fat 1/4 cup (30g) Goji berries SERVES
2 people
PREPARATION
5 minutes
COOK
0 minutes

WHAT YOU NEED TO DO

Peel and cut the mango into cubes then place in a bowl. Mix in the lime juice and blueberries.

Spread the cottage cheese between 4 small bowls, top with the fruit salad and sprinkle with Goji berries.

Serve immediately.



BREAKFAST SALAD BOWL

NUTRITION PER SERVING: 317 kcal, 17g Fats, 32g Carbs, 10g Protein

WHAT YOU NEED

2 slices bread of choice

2 handfuls salad leaves per bowl

2 baby cucumbers, sliced

2.6 oz. (75g) feta cheese, cubed

2.6 oz. (75g) blueberries

2 tbsp. pumpkin seeds

1 tbsp. olive oil

2 tsp. honey

½ lemon, juiced

SERVES
2 people
PREPARATION
10 minutes
COOK
0 minutes

WHAT YOU NEED TO DO

Toast the bread and tear into small pieces.

Assemble the salad in large bowls. Place two handfuls of salad leaves in each dish, top with sliced cucumber, feta cheese, and blueberries, then sprinkle with pumpkin seeds.

Lastly drizzle with olive oil, honey, and lemon juice.



COCONUT PANCAKES

NUTRITION PER SERVING: 384 kcal, 18g Fats, 21g Carbs, 19g Protein

WHAT YOU NEED

2 eggs

5 tbsp. coconut milk

1 tsp. coconut sugar

2 tbsp. coconut flour

1/2 cup (70g) mango

1 tsp. coconut flakes (optional)

SERVES
1 person
PREPARATION
5 minutes
COOK
10 minutes

WHAT YOU NEED TO DO

In a bowl, mix together, eggs, milk, sugar and flour, until well combined. Set aside for 5 mins.

Heat a non-stick, dry pan on medium heat and fry the pancakes 2-3 mins each side until golden brown.

Serve with the mango, either sliced or blend into a puree. Top with coconut flakes and serve.



EGG FREE BUCKWHEAT PANCAKES

NUTRITION PER SERVING: 228 kcal, 9g Fats, 36g Carbs, 5g Protein

WHAT YOU NEED

2 tbsp. chia seeds

½ cup (100g) buckwheat flour

1 medium banana

½ cup plant milk (150ml)

1 tsp. ground cardamom

1 tsp. vanilla paste

zest of 1 lemon

4 tsp. honey

1 tbsp. coconut oil

SERVES
3 people
PREPARATION
20 minutes
COOK
20 minutes

WHAT YOU NEED TO DO

In a small cup combine 2 tablespoons of chia seeds with 4 tablespoons of water and leave in the fridge for about 20 mins.

Zest the whole lemon and set aside half for the topping. Mash the banana in a bowl and add in the chia seeds, flour, milk, cardamom, vanilla, half the lemon zest and 1 tsp. honey. Whisk everything well until a thick batter has formed.

Heat some of the coconut oil in a non-stick pan then pour the batter forming small pancakes (about ¼ cup per pancake). Fry until bubbles appear on the surface and then flip and cook for another minute. Repeat with the rest of the batter adding more coconut oil when required. You should be able to make about 6 small pancakes.

Combine 3 tsp. of honey and the rest of the lemon zest to make the drizzle.



COTTAGE CHEESE PROTEIN PANCAKES

NUTRITION PER SERVING: 162 kcal, 4g Fats, 18g Carbs, 12g Protein

WHAT YOU NEED

- 1 heaped cup (250g) cottage cheese
- 3 eggs
- 1 tbsp. of vanilla sugar
- 1 tbsp. of coconut sugar
- 3 heaped tbsp. flour (regular or gluten-free)

SERVES
4 people
PREPARATION
10 minutes
COOK
10 minutes

WHAT YOU NEED TO DO

Place the cottage cheese into a bowl, add egg yolks (keep the whites separate) and crush everything with a fork. Add in the flour, and mix thoroughly.

Whisk the egg whites into a stiff foam and add to the cheese mixture, gently combine the ingredients.

Heat a dry, non-stick pan and fry the pancakes (about 2 tbsp. of batter per pancake) in batches, for about 3 mins, until the bottom is slightly browned. Turn and cook for another. 2 minutes.

Suggested serving: Greek yogurt, honey, and berries.



ALMOND BANANA PANCAKES

NUTRITION PER SERVING: 346 kcal, 21g Fats, 28g Carbs, 13g Protein

WHAT YOU NEED

5/8 cup (125g) mango, cubes

2 passion fruit

4 tbsp. water

½ cup (60g) almond flour

1 ripe banana

1 medium egg

1 tsp oil

2 people
PREPARATION
10 minutes
COOK

15 minutes

SERVES

WHAT YOU NEED TO DO

Put the mango pieces, and passion fruit flesh in a saucepan and add the water. Heat for 10 minutes on low heat until fruit is softened. Stir frequently. Put the fruit aside and let it cool.

In the meantime, mix the almond flour and the ripe banana in the blender or food processor until smooth.

Heat the oil in a large non-stick pan scoop 6 pieces of batter into the pan with a tablespoon.

Fry the pancakes for about 3 mins. until browned and done on both sides. Turn them carefully, as the batter is not very firm.

Serve with the fruit spread made earlier.



BACON AND BROCCOLI PANCAKES

NUTRITION PER SERVING: 231 kcal, 10g Fats, 25g Carbs, 11g Protein

WHAT YOU NEED

1 egg

1 cup (250ml) plant milk

1 cup (125g) buckwheat flour

1 tsp. baking powder

pinch of salt

1 cup (200g) broccoli, head thinly chopped

8 slices streaky bacon

2 tbsp. apple syrup (optional)

WHAT YOU NEED TO DO

5 minutes
COOK
15 minutes

SERVES 4 people

PREPARATION

Beat the egg through the milk and add the buckwheat flour, baking powder, and salt. Mix until the batter is smooth. Add the broccoli and stir it through the batter.

Heat a dry non-stick frying pan. Cut a slice of bacon in half and place on the frying pan. Bake for 1 min on medium heat. Turn the bacon and spoon the batter over it forming a round pancake shape.

Fry the pancakes around 4 min until golden brown and done. Turn halfway.

Repeat with the rest of the bacon and batter. Serve the pancakes with apple syrup.



----- LEAVE LOCKDOWN LEAN ----

SWEETCORN FRITTERS

NUTRITION PER SERVING: 97 kcal, 3g Fats, 15g Carbs, 3g Protein

WHAT YOU NEED

9.8 oz. (280g) organic sweetcorn, drained bunch coriander, chopped 1 lemon, zest 1 cup (120g) buckwheat flour 3/4 cup (185ml) cold water 4 tsp. coconut oil 8 people
PREPARATION
10 minutes
COOK
15-20 minutes

WHAT YOU NEED TO DO


Place the sweetcorn in a large bowl. Add the chopped coriander and lemon zest, season with salt and pepper.

Next, add in the flour and water and mix well until smooth.

Heat 2 tsp. of the coconut oil in a large non-stick pan on high heat. Once the pan it is hot ladle in the mixture. Cook the fritters two batches of 4, or divide the oil accordingly if your pan is not big enough (1/2 tsp oil per 1 fritter).

Cook for about 2-3 minutes on each side until browned. The batter makes 8 medium sized fritters.

Serve with a side of avocado and chili yogurt (optional).





MAS HUNI (MALDIVIAN BREAKFAST)

NUTRITION PER SERVING: 276 kcal, 7g Fats, 28g Carbs, 25g Protein

WHAT YOU NEED

11.2 oz. (320g) canned tuna in water

1 small red onion

1 red chili pepper

1 lime, zest and juice

3/8 cup (25g) ground coconut

1 baby Romanian lettuce

4 mini pitta breads

SERVES
4 people
PREPARATION
15 minutes
COOK
0 minutes

WHAT YOU NEED TO DO

Drain the tuna and transfer into a medium size bowl. Finely chop the onion, halve the chili, remove the seeds and chop finely, then add both onion and chili to the tuna.

Next add in the zest and juice of the lime and the coconut. Mix all the ingredients with a fork until you have a tuna salad with a nice texture.

Prepare the lettuce leaves. Toast the pitta bread. Cut them open as an envelope and fill them with lettuce and tuna salad. Or serve the tuna in lettuce wraps and the pitta on the side.





GOATS CHEESE AND AVOCADO ON TOAST

NUTRITION PER SERVING: 370 kcal, 22g Fats, 35g Carbs, 11g Protein


WHAT YOU NEED

4 small slices bread 1 ripe avocado ½ cup (30g) goats' cheese 1 tbsp. black sesame seed ½ lime, juice hot chili pepper or flakes, to serve SERVES
2 people
PREPARATION
5 minutes
COOK
0 minutes

WHAT YOU NEED TO DO

Toast the bread. In the meantime, smash the avocado with a fork and then divide among the bread slices.

Top with crumbled goat cheese. Season with salt and pepper, then drizzle with lime juice and sprinkle with sesame seeds, and chilli to taste.





AVOCADO, TAPENADE AND EGG TOAST

NUTRITION PER SERVING: 386 kcal, 26g Fats, 25g Carbs, 12g Protein

WHAT YOU NEED

2 eggs, boiled
1 ripe avocado
2 slices favourite bread
2 tbsp. tapenade
coriander leaves, to serve

microgreens, to serve (optional)

SERVES
2 people
PREPARATION
10 minutes
COOK
0 minutes

WHAT YOU NEED TO DO

Boil the egg for 7 mins. Toast the bread.

Remove the stone and flesh of the avocado and cut it into slices. Cut the eggs into quarters.

Spread the tapenade over the bread and top with the avocado and egg. Season with salt and pepper. Top with coriander and microgreens (optional).





AVO ON TOAST

NUTRITION PER SERVING: 195 kcal, 11g Fats, 16g Carbs, 5g Protein

WHAT YOU NEED

4 small slices whole wheat bread

1 large tomato, diced

2 tsp. virgin olive oil

1 avocado

handful of spicy micro greens

SERVES
2 people
PREPARATION
10 minutes
COOK
0 minutes

WHAT YOU NEED TO DO

Toast the bread. In the meantime, finely dice the tomato and place it in a small bowl. Mix in the oil and season with salt and pepper.

Cut the avocado in half and remove the stone. Scoop out the flesh with a spoon and cut into cubes.

To serve spread the tomatoes over the toast, top with avocado cubes and sprouts. Season with ground pepper and serve immediately.





BREAKFAST BRUSCHETA

NUTRITION PER SERVING: 293 kcal, 14g Fats, 29g Carbs, 6g Protein

SERVES

2 people

5 minutes

0 minutes

COOK

PREPARATION

WHAT YOU NEED

4 slices buckwheat bread, or other

FOR AVOCADO BRUSCHETTA:

1 medium avocado juice of ½ lime salt & pepper

1 tbsp. chopped parsley FOR TOMATO BRUSCHETTA:

1 large tomato

1 garlic clove, minced

1 tsp. olive oil

salt & pepper

WHAT YOU NEED TO DO

Half the avocado and scoop out the flesh into a bowl. Add lime juice and then mash roughly, using a fork, and season to taste.

Chop the tomatoes and mix with the minced garlic, then season with salt and pepper. Drizzle with olive oil and mix again.

Toast the bread and top 2 slices with avocado, then 2 with tomatoes. Sprinkle the avocado with parsley and serve.



SAVOURY FRENCH TOAST

NUTRITION PER SERVING: 244 kcal, 10g Fats, 30g Carbs, 10g Protein

WHAT YOU NEED

1 avocado

4 small tomatoes

2 eggs

1/3 cup (75ml) almond milk

4 slices bread

2 tsp. coconut oil

spice sprouts, to garnish

1 tbsp. balsamic glaze, to garnish

SERVES
4 people
PREPARATION
5 minutes
COOK
15 minutes

WHAT YOU NEED TO DO

Halve the avocado, remove the stone and scoop out the flesh. Cut the avocado into slices and the tomatoes into wedges.

Beat the eggs in a deep plate with the milk, season with salt and pepper. Soak the slices of bread one by one in the eggs mixture.

Heat the oil in a non-stick frying pan and fry the toast on both sides for about 3-4 minutes until golden brown. Once cooked layer the toast with sliced avocado and tomatoes.

Garnish with the sprouts and a drizzle of balsamic glaze. Season with freshly ground pepper.



AVOCADO AND BASIL TOMATOES ON TOAST

NUTRITION PER SERVING: 332 kcal, 19g Fats, 35g Carbs, 10g Protein

WHAT YOU NEED

4 medium slices of whole wheat bread 10 cherry tomatoes handful fresh basil leaves 1 tsp. olive oil 1 avocado SERVES
2 people
PREPARATION
10 minutes
COOK
0 minutes

WHAT YOU NEED TO DO

Toast the bread in a toaster or oven.

Cut the tomatoes in half and chop the basil, then place in a small bowl. Drizzle with olive oil and season with salt and pepper.

Half the avocado, remove the pit and spoon out the flesh, then cut into thin slices.

Add the avocado slices and season with pepper and a little salt. Top with the tomatoes and serve.



COTTAGE CHEESE, AVOCADO AND SUNDRIED TOMATO BREAKFAST WRAP

NUTRITION PER SERVING: 365 kcal, 21g Fats, 31g Carbs, 14g Protein

WHAT YOU NEED

1 3/4 cups (400g) cottage cheese

2 avocados, stone removed

4 medium corn wraps

2/3 cup (100g) sundried tomatoes

4 handfuls lettuce

SERVES
4 people
PREPARATION
10 minutes
COOK
0 minutes

WHAT YOU NEED TO DO

Heat the wraps according to instructions. Mash the avocado with a fork and spread over the corn wraps. Season with salt & pepper.

Next divide the cottage cheese, tomatoes and lettuce over the avocado. Roll the wraps and wrap them tightly in cling film. Keep the wraps in the refrigerator until required.





TUMERIC SCRAMBLED TOFU

NUTRITION PER SERVING: 229 kcal, 12g Fats, 9g Carbs, 21g Protein

WHAT YOU NEED

1 tsp. coconut oil ½ onion, diced 1½ cup (180g) tofu, crumbled 1/3 tsp. turmeric 5 cherry tomatoes, halved 1 cup (250ml) vegetable stock fresh basil leaves, to garnish

SERVES
1 person
PREPARATION
5 minutes
COOK
15-20 minutes

WHAT YOU NEED TO DO

Heat the coconut oil in a pan and cook the onion until soft, then add the crumbled tofu and turmeric, cook for a further 2 mins.

Pour in the vegetable stock and bring to a boil, reduce heat, and simmer until most liquid has evaporated and tofu has the consistency of scrambled eggs. Season with salt and pepper to taste.

Finally, add in the tomatoes and cook for another 2-3 minutes. Serve with fresh basil leaves and freshly ground black pepper.



BLT BREAKFAST BOWL

NUTRITION PER SERVING: 289 kcal, 22g Fats, 7g Carbs, 12g Protein

WHAT YOU NEED

2 eggs

4 strips smoked bacon

4 handfuls baby spinach

1 tsp. apple cider vinegar

2 tsp. olive oil

½ avocado, sliced

10 cherry tomatoes, halved


SERVES
2 people
PREPARATION
5 minutes
COOK
10 minutes

WHAT YOU NEED TO DO

Cook the eggs and bacon to your liking.

In the meantime, in a medium sized bowl mix together the spinach, olive oil, vinegar and season with salt & pepper. Rub the olive oil and seasoning into the spinach leaves for 2-3 mins.

Divide the spinach between two bowls, top with halved eggs, chopped bacon, tomatoes, and avocado. Season with salt and pepper before serving.





EGG WHITE OMELET WITH SMOKED TROUT

NUTRITION PER SERVING: 265 kcal, 9g Fats, 17g Carbs, 28g Protein

WHAT YOU NEED

2 handfuls lambs lettuce

4 egg whites, whisked

1 tbsp. water

1 tsp. coconut oil

4 tbsp. cottage cheese

1 tbsp. horseradish

4.5 oz. (125g) smoked trout

2 slices whole meal or gluten free

bread

SERVES
2 people
PREPARATION
5 minutes
COOK
10 minutes

WHAT YOU NEED TO DO

Remove tough stems from the lambs lettuce and set aside. In a small bowl whisk the egg whites with the tablespoon of water.

Heat the coconut oil in a small frying pan over medium heat, then add in the eggs whites and cook for 4 minutes. Next cover the frying pan with a lid and leave for another 2-3 minutes, until cooked.

Meanwhile, stir the cottage cheese with the horseradish, season with salt and pepper. Cut the trout into pieces and toast the bread.

Once omelet is cooked cut it into half. Spread the cottage cheese onto the toast, top with half the omelet, trout pieces and watercress. Season with salt and pepper, and serve.





PARSLEY CREPES WITH SMOKED SALMON

NUTRITION PER SERVING: 356 kcal, 17g Fats, 28g Carbs, 19g Protein

WHAT YOU NEED

2 tbsp. spelt flour

1 tbsp. flax seeds

½ cup (100 ml) sparkling water

large handful parsley

1 tsp. olive oil

2 oz. (60g) smoked salmon, sliced

4 tbsp. cottage cheese

2 tsp. dill chopped

2 lemon wedges

WHAT YOU NEED TO DO

In a high-speed blender or food processor blend the flour, flaxseeds, water, parsley and olive oil, and salt until smooth, and slightly runny.

Heat a dry non-stick pan on medium heat and using the earlier prepared mixture, make two thin crepes.

In a bowl, mix the cottage cheese with the dill and freshly ground black pepper.

Spread the cheese mixture over the crepe, then top with smoked salmon slices. Serve with a lemon wedge.

NOTE:

The texture of the batter needs to be of a drinking yogurt, so add more water as required

Use buckwheat flour for gluten-free option





SERVES

1 person

PREPARATION

10 minutes COOK

5 minutes

OMELET WITH COTTAGE CHEESE AND BASIL

NUTRITION PER SERVING: 200 kcal, 14g Fats, 3g Carbs, 15g Protein

WHAT YOU NEED

6 large eggs 4 tbsp. water 1 tbsp. oil or butter bunch fresh basil 200g cottage cheese 12 cherry tomatoes SERVES
4 people
PREPARATION
10 minutes
COOK
10 minutes

WHAT YOU NEED TO DO

Beat the eggs with the water and season with salt and pepper.

Heat ¼ oil in a frying pan and bake 1 thin omelet, repeat until you have 4 omelets. Keep them warm under aluminium foil.

Chop the basil finely and mix with the cottage cheese. Season with freshly ground pepper.

Cut the tomatoes into quarters. Divide the cottage cheese and tomato over the omelets and roll them up.

Cut diagonally and serve immediately.



OMELET WRAPS

NUTRITION PER SERVING: 237 kcal, 15g Fats, 3g Carbs, 20g Protein

WHAT YOU NEED

7 oz. (200g) cottage cheese

4 handfuls watercress

1 lemon, peel only

6 eggs

1/4 cup (60ml) soy milk

1 tsp. mixed herbs

4 tsp. coconut oil

3.5 oz. (100g) smoked salmon,

chopped

WHAT YOU NEED TO DO

Place the cottage cheese, watercress and lemon peel in a high bowl and puree with the hand blender (or food processor) until smooth paste forms.

Beat the eggs with the milk and herbs in a separate bowl.

Heat 1 tsp of oil in the medium size frying pan and fry 1/4 of the egg over medium heat for 2 minutes until the egg solidifies, then turn around. Bake the other side for $\frac{1}{2}$ minute.

Remove the omelet from the pan and set aside. Fry the other omelets with the rest of the oil.

To serve, spread the cottage cheese paste over the omelets and top with smoked salmon. Roll up the omelet as a wrap and cut in half.





SERVES

4 people

PREPARATION

15 minutes COOK

10 minutes

LEEK AND MUSHROOM OMELETTE

NUTRITION PER SERVING: 283 kcal, 20g Fats, 8g Carbs, 18g Protein

WHAT YOU NEED

6 eggs

1 tsp. coconut oil ½ cup (45g) leek, chopped (green part only) 1 tsp. dried thyme 2 cups mushrooms (150g), sliced

SERVES
2 people
PREPARATION
5 minutes
COOK
10 minutes


WHAT YOU NEED TO DO

Place the cottage cheese, watercress and lemon peel in a high bowl and puree with the hand blender (or Heat the oil in the frying pan and fry the leeks and thyme for about 3 min, on medium heat.

Meanwhile, slice the mushrooms and cook with the leeks for another 5 minutes. Season with salt and pepper.

Beat the eggs and pour over the vegetables. Put the lid on the pan and leave for about 10 min. until cooked.

Cut the omelet into quarters and serve garnished with fresh herbs (optional).



GOATS CHEESE, SPINACH AND PESTO FRITTATA

NUTRITION PER SERVING: 255 kcal, 17g Fats, 3g Carbs, 12g Protein

WHAT YOU NEED

1 tsp. coconut oil

1 small onion, finely sliced

½ cup spinach (100g)

4 whole organic eggs

2 egg whites

1/3 cup (75g) soft goats cheese

2 tbsp. Basil pesto

SERVES
4 people
PREPARATION
5 minutes
COOK
20-25 minutes

WHAT YOU NEED TO DO

Heat the coconut oil in a medium pan and sauté the onion until soft. Heat the grill to medium. When the onion is soft, add in the spinach and cook until wilted.

In a bowl whisk the eggs and eggs whites and season with salt and pepper. Pour the eggs over the spinach and onions, covering it evenly. Cook for 5-6 mins, until the sides have started to set.

Top the eggs with the goats cheese and place the pan under the grill for about 10-15 mins, allowing the eggs to set.

Shake the pan gently to check if the eggs are set, if it looks runny, then return under the grill for another 2-3 mins.





DILL AND SMOKED SALMON OMELET

NUTRITION PER SERVING: 370 kcal, 22g Fats, 13g Carbs, 26g Protein

WHAT YOU NEED

1 tsp. coconut oil ½ cup (45g) leek, chopped (green part only) 1 tsp. dried thyme 2 cups mushrooms (150g), sliced 6 eggs SERVES
2 people
PREPARATION
5 minutes
COOK
10 minutes

WHAT YOU NEED TO DO

Heat the oil in the frying pan and fry the leeks and thyme for about 3 min, on medium heat.

Meanwhile, slice the mushrooms and cook with the leeks for another 5 minutes. Season with salt and pepper.

Beat the eggs and pour over the vegetables. Put the lid on the pan and leave for about 10 min. until cooked.

Cut the omelet into quarters and serve garnished with fresh herbs (optional).





TUMERIC POACHED EGG

NUTRITION PER SERVING: 219 kcal, 15g Fats, 12g Carbs, 14g Protein

WHAT YOU NEED

2 tsp. pine nuts

1 ³/₄ cups (400g) of fresh spinach

5/8 cup (125g) of tomatoes halved

1 tbsp. mild olive oil

1 tbsp. white wine vinegar

1 tsp ground turmeric

2 medium-sized eggs

SERVES
2 people
PREPARATION
10 minutes
COOK
5 minutes

WHAT YOU NEED TO DO

Heat a dry frying pan and toast the pine nuts for 2 minutes, then set aside.

In the meantime, heat the oil in a frying pan and stir-fry the spinach and tomatoes for 2 minutes on medium heat until wilted. Season with salt and pepper.

Bring a pot of water to the boil and add in the vinegar and turmeric. Turn the heat down so that the water no longer bubbles. Carefully break in the egg and poach for 3 min, repeat with the second egg.

Divide the spinach over two bowls, top with the poached egg and sprinkle with toasted pine nuts. Season with pepper and salt. Break open the eggs just before serving.



SPINACH, MUSHROOM AND BACON QUICHE

NUTRITION PER SERVING: 230 kcal, 14g Fats, 19g Carbs, 8g Protein

WHAT YOU NEED

1 ³/₄ cup (175g) flour scant 12 cup (100g) butter

1 egg

6 slices smoked bacon

few handfuls spinach, depending on personal preferences

3 cups (225g) mushrooms sliced

6 eggs

1 cup (235ml) unsweetened almond milk

1/8 teaspoon salt

WHAT YOU NEED TO DO

1/4 teaspoon pepper

Heat oven to 450F (230C).

Make the crust by combining the flour, butter, and 1 egg, then pre-bake it for 10 mins in a 9" (22cm) pie tin.

In the meantime, cook the bacon, transfer onto a chopping board and once cooled chop into pieces.

To the same pan add the spinach and mushrooms, and cook for 5 minutes, until softened. Beat together the eggs and milk, and season with salt, pepper, to taste. Next add in the chopped bacon, spinach and mushrooms.

Reduce the oven heat to 350F (170C) and pour egg mixture into the pre-baked crust. Bake for 40-50 minutes, until cooked through

To Freeze: Cool completely and cover with plastic wrap, and then aluminium foil. Freeze for up to 3 months.

To reheat: Thaw completely. Heat oven to a 350F (170C) and bake for 30 minutes, until heated through.





SERVES

8 people

COOK

10 minutes

50 minutes

PREPARATION

SPINACH SHAKSHUKA

NUTRITION PER SERVING: 321 kcal, 22g Fats, 19g Carbs, 24g Protein

WHAT YOU NEED

- 1 tbsp. coconut oil
- 1 large onion, chopped
- 2 garlic cloves, crushed
- 4 cups (300g) mushrooms, sliced
- 2 cups (450g) leaf spinach
- 4 eggs

handful parsley, chopped

SERVES
2 people
PREPARATION
10 minutes
COOK
15 minutes

WHAT YOU NEED TO DO

Heat the oil in a large pan over medium heat. Add the onion and garlic and cook for 2-3 minutes until soft.

Next, add the mushrooms and cook for another 3-4 minutes.

Season with salt & pepper.

Now start adding the spinach to the pan, you will likely have to do this in batches. Cover the pan with a lid and let it wilt, repeat this step until all the spinach is in the pan.

Stir well and taste for seasoning.

Make 4 indentations ('wells') in the spinach and break an egg in each. Cook for 5-6 mins covered with a lid until egg whites are set.

Dress in fresh parsley and serve.





SPINACH AND FETA FRITTATAS

NUTRITION PER SERVING: 203 kcal, 11g Fats, 6g Carbs, 20g Protein

WHAT YOU NEED

1 small onion, chopped

2 cloves garlic, finely chopped

1 cup (200g) baby spinach, chopped

4 eggs

5 egg whites

1/3 cup (80ml) plant milk

1 tsp. baking powder

3/8 cup (55g) light feta, crumbled

2 tbsp. fresh herbs of choice, chopped (such as basil, parsley,

chives, rosemary)

1 tsp. coconut oil

SERVES
3 people
PREPARATION
10 minutes
COOK
25 minutes

WHAT YOU NEED TO DO

Preheat the oven to 375F (190C). Grease a muffin tin with ½ tsp. coconut oil.

Heat a non-stick pan with ½ tsp of coconut oil over medium heat. Cook the onions and garlic until soft. Add the spinach and 1 tbsp. water and cook until wilted. Once cooked, set aside.

Whisk together eggs, egg whites, milk, baking powder, and season with salt and pepper. Stir in the spinach mixture and add the crumbled feta cheese.

Divide the egg mixture evenly between 12 muffin cups. Bake until golden brown and firm to the touch, about 25 minutes.





BACON, MUSHROOM AND SPINACH CASSEROLE

NUTRITION PER SERVING: 192 kcal, 11g Fats, 4g Carbs, 20g Protein

WHAT YOU NEED

1/2 tbsp. olive oil 5.2 oz (150g) bacon, chopped 7 oz. (200g) mushrooms, sliced 3.5 oz. (100g) baby spinach 6 eggs 1 cup (250ml) plant milk 1 tsp. onion powder SERVES
4 people
PREPARATION
15 minutes
COOK
35-45 minutes

WHAT YOU NEED TO DO


Preheat the oven to 400°F (200°C).

Heat the olive oil in a large pan. Fry the bacon and mushrooms over medium-high heat until golden brown. Add the spinach towards the end and cook until wilted. Season with salt and pepper to taste.

Transfer the cooked bacon and veg to a greased baking dish.

In a bowl whisk the eggs, combine with the milk and onion powder. Season with salt and pepper.

Pour eggs over the bacon and mushrooms. Bake in the oven for 35-45 minutes or until set in the middle. Cover the casserole with tin foil if the top gets too brown, to prevent burning.



EGG, BROCCOLI AND HAM MUFFINS

NUTRITION PER SERVING: 102 kcal, 6g Fats, 4g Carbs, 10g Protein

WHAT YOU NEED

1/2 broccoli 5 eggs 1 clove garlic, minced pinch of chilli flakes, optional 4 slices ham, chopped 1/3 cup (30g) grated cheese SERVES
6 people
PREPARATION
5 minutes
COOK
15 minutes

WHAT YOU NEED TO DO


Preheat the oven to 360F (180C).

Place the broccoli in a pot of boiling water and cook for approx. 3 minutes. Strain and cut into small pieces.

Beat the eggs in a medium size bowl, add the minced garlic and season with salt & pepper, and chilli flakes if using.

Grease a 6-mould muffin tray with oil or butter, and fill the moulds with evenly divided broccoli, ham, and grated cheese. Pour the beaten eggs into the moulds and bake in the oven for 10-15 mins, or until eggs have set.

Vegetarian option: replace the ham with feta cheese, Goats cheese or your favourite vegetables.



ASIAN SCRAMBLED EGGS

NUTRITION PER SERVING: 270 kcal, 14g Fats, 5g Carbs, 19g Protein

WHAT YOU NEED

3 eggs soy sauce, few drops handful coriander, chopped 1/4 avocado ½ tsp. black sesame seeds, to serve

SERVES 1 person **PREPARATION** 5 minutes COOK 5 minutes

WHAT YOU NEED TO DO

Separate the eggs yolks and whites. Mix the yolks with the soy sauce and chopped coriander.

On dry, non-stick pan fry the egg whites until almost done. Take off the heat and add in the egg yolks, stirring well for about half a minute.

Serve sprinkled with black sesame seeds, additional coriander (optional) and avocado on the side.





ASIAN STYLE SCRAMBLED EGGS

NUTRITION PER SERVING: 249 kcal, 15g Fats, 5g Carbs, 18g Protein

WHAT YOU NEED

2 eggs

2 egg whites

1 tsp. coconut oil

1 ½ cup (150g) baby bok choy, chopped

1 tsp. fresh ginger, grated

2 spring onions, thinly sliced

1 red chili, deseeded and chopped

soy sauce, to serve (optional)

whole wheat toast, to serve (optional)

SERVES
1 person
PREPARATION
5 minutes
COOK
5 minutes

WHAT YOU NEED TO DO

Whisk the eggs and egg whites together in a bowl, season with salt and pepper.

Heat the coconut oil in a frying pan over medium heat. Add the bok choy with 1 tbsp water, cook until tender, then take off the heat and set aside.

In the same pan cook the spring onions, ginger, and chili, for 1 minute.

Add the egg mixture and continue to cook, string, pulling and folding the eggs until they are cooked to your liking.

Remove from the heat and serve on a plate with the bok choy, whole wheat toast and a drizzle of soy sauce (optional).





HUEVOS RANCHEROS

NUTRITION PER SERVING: 434 kcal, 18g Fats, 42g Carbs, 17g Protein

WHAT YOU NEED

3 slices smoked bacon, cut into strips 1/2 small onion, chopped 7/8 cups (150g) red kidney beans in chilli sauce smoked paprika

1 tsp. oil

2 eggs

10 cherry tomatoes, halved

1/2 avocado, sliced

2 small tortillas

Smoked paprika


2 people
PREPARATION
5 minutes
COOK
10 minutes

WHAT YOU NEED TO DO

Cut the bacon into strips and fry on a dry frying pan then transfer to a plate and set aside. In the same pan sauté the chopped onion for 2-3 mins, then add beans and warm up for 1-2 mins. Crush the beans slightly with a fork.

Heat the tsp. of butter in a clean pan and fry the fry the eggs. In the meantime, slightly fry the tomatoes and heat tortillas according to instructions on the packaging.

Assemble the tortillas by arranging the bean paste, fried eggs, bacon and tomatoes. Add sliced avocado slices, sprinkle with coriander, season with salt and pepper and smoked paprika.



BREAKFAST FAJITA

NUTRITION PER SERVING: 335 kcal, 19g Fats, 29g Carbs, 12g Protein

WHAT YOU NEED

1 large avocado

1 tbsp. lime juice

1 tbsp. coconut oil

1 red & 1 green pepper, sliced

1 onion, sliced

fajita or Mexican seasoning

1 garlic clove, crushed

juice of 1/2 lime

4 large eggs

4 corn tortillas

Handful of cilantro, chopped

Salsa (optional)

5 minutes COOK 15 minutes

SERVES

4 people

PREPARATION

WHAT YOU NEED TO DO

Prepare a quick guacamole by mashing the avocado flesh and mixing it with 1 tbsp. lime juice. Season with salt & pepper.

Heat the oil over medium heat and add the peppers, onion and seasoning. Mix well and cook, stirring occasionally for about 10 min. Next add in the garlic and cook for another minute. Remove the pan from the heat and drizzle with lime juice, season with salt and pepper.

While the vegetables are cooking go ahead and fry the eggs in a separate pan. Transfer the eggs onto a plate and cover with tin foil to keep warm. In the same pan warm the tortillas.

Assemble the fajitas, spread guacamole on each tortilla, then top each with an egg, followed by some veggies. Season with ground pepper and top with salsa (optional). Serve warm.





BOUNTY OATS WITH DARK CHOCOLATE

NUTRITION PER SERVING: 341 kcal, 18g Fats, 36g Carbs, 6g Protein

WHAT YOU NEED

1 cup oats (90g/3.17 oz.)
2 tbsp. desiccated coconut
6.7 fl. oz. (200ml) coconut milk
2 tbsp. coconut sugar or honey
1.7 oz. (50g) dark chocolate, chopped handful raspberries

SERVES
3 people
PREPARATION
5 minutes
COOK
10 minutes

WHAT YOU NEED TO DO

Place the oats in a saucepan and add 1 ½ glasses of water and the desiccated coconut. Bring to boil then reduce heat, and cook covered for about 10 minutes, in the meantime stir 2 - 3 times.

Remove the lid, add coconut milk and sugar. Mix and remove from the heat.

Divide between bowls, sprinkle with chopped chocolate and top raspberries to serve.





BUCKWHEAT BANANA PANCAKES

NUTRITION PER SERVING: 237 kcal, 11g Fats, 36g Carbs, 5g Protein

WHAT YOU NEED

1 cup (130g) buckwheat flour 1 tsp. baking powder (GF if possible) pinch salt 1 1/2 cup (350ml) coconut milk

1 tsp. vanilla paste

2 medium bananas, sliced

2 tbsp. coconut oil toppings of choice

SERVES
4 people
PREPARATION
5 minutes
COOK
15 minutes

WHAT YOU NEED TO DO

Mix all the dry ingredients together in a large bowl. Then add the milk and vanilla paste and mix well until a smooth mixture has formed. If necessary add extra milk or water.

Heat half a tbsp. of coconut oil in a non-stick pan and add the pancake mixture with a tablespoon (about 2 1/2 for one pancake). Cook for about 1 minute and then layer 3-4 banana slices on top of each pancake. Cook for another 1-2 min until the bottom has set and bubbles start to appear on the surface.

At this point flip the pancakes over and cook for another 1-2 min. Repeat this with the remaining pancake mixture.

Top pancakes with your favorite toppings. Walnuts, cinnamon and maple syrup work great with these pancakes.





